Stock Cord: 1618

HOLD-KEY ELECTRIC WIRE & CABLE CO., LTD 2020 INVESTOR CONFERENCE

CONSCIENCE • PERPETUAL • HONESTY • STEADY 2020.11.18

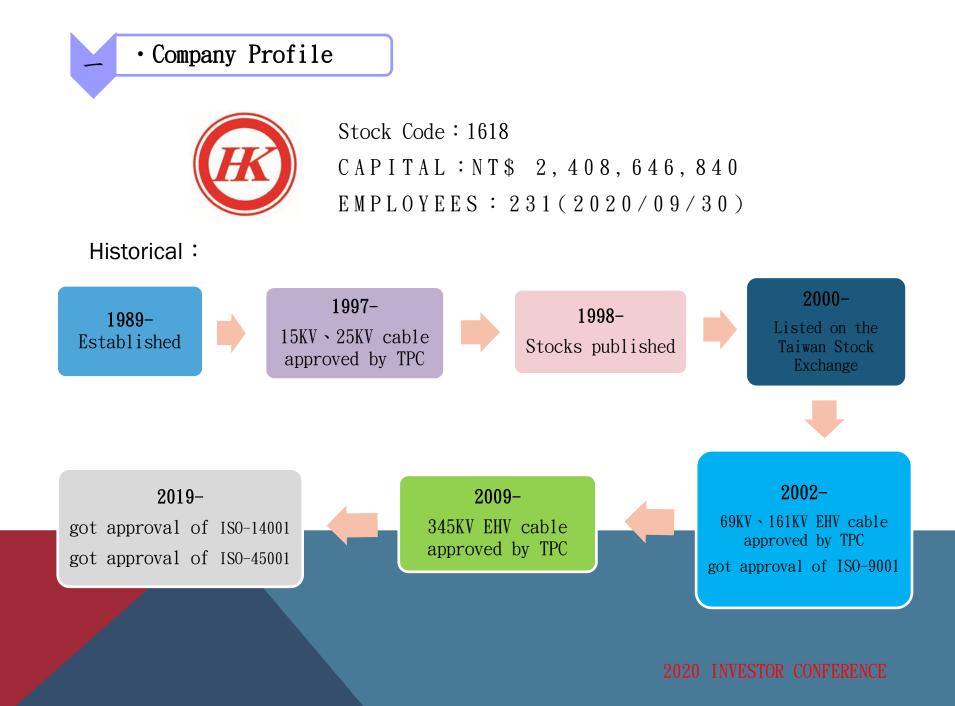
DISCLAIMER

- ➢ IN ADDITION TO HISTORICAL INFORMATION, THIS NOTE CONTAINS FORWARD-LOOKING STATEMENTS AND IS THEREFORE SUBJECT TO RISKS AND UNCERTAINTIES. ○
- THE INFORMATION PROVIDED IN THIS PRESENTATION WILL NOT BE UPDATED BY ANY NEW STATUS °

THE COMPANY DOES NOT EXPRESS, IMPLIED OR WARRANT THAT THE INFORMATION PROVIDED IN THIS PRESENTATION IS COMPLETE AND DOES NOT REPRESENT A COMPLETE DISCUSSION OF THE SOMPANY'S BUSINESS CONDITIONS AND SUBSEQUENT SOMPANY OPERATIONAL DEVELOPMENTS. °







• Company Profile

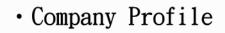


Taipei office: Sales and financial dept. (Add: 19F, No. 85, Sec. 1 Chung Hsiao E. Road, Taipei)

Factory: R&D、QC and QA、 Manufacture


(Add: No. 32, Jingjian 5th Rd., Guanyin Dist., Taoyuan)







• Sales & Marketing



PVC wire

General building wire , factory/industrial wiring and control cable.



Aluminum Cable

Overhead transmission line.



Lan Cable


Various Data cable.





Fiber Optic Cable

Optic Telecom Fixed Networking.



XLPE Power Cable & Services Revenue

Underground Transmission line.



Accessories & Others

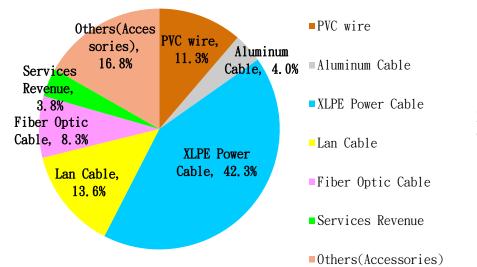
Overhead and underground Transmission line.

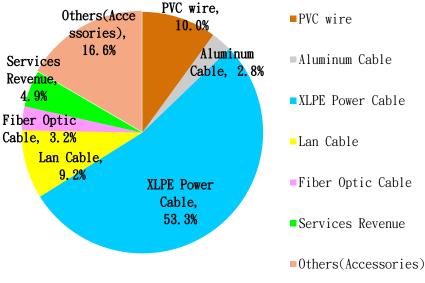
• Sales & Marketing

Revenue ratio by product

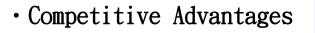
2019 Revenue ratio

2020Q3 Revenue ratio





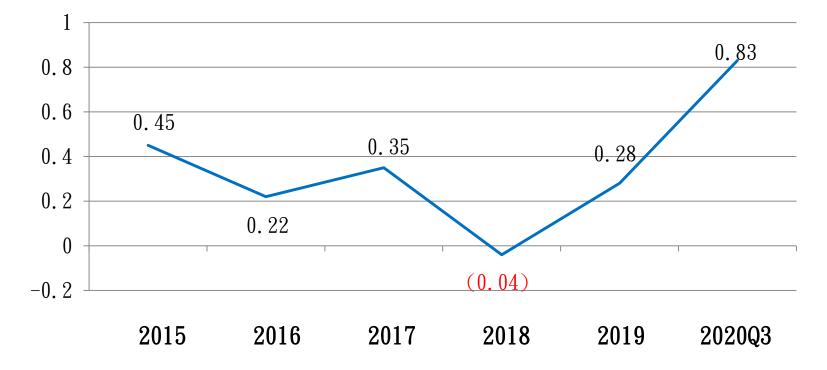




- Access to domestic and foreign certification, product range, in line with Taiwan and Europe and the United States around the standard standards •
- Strong unity turnkey integration capabilities, and a wealth of turnkey performance •
- Continuous product development, combined with group resources and diversified development •
- Sound Corporate Governance System and Talent Cultivation •

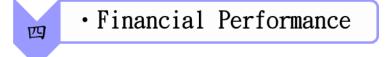


PROFITABILITY (EPS)

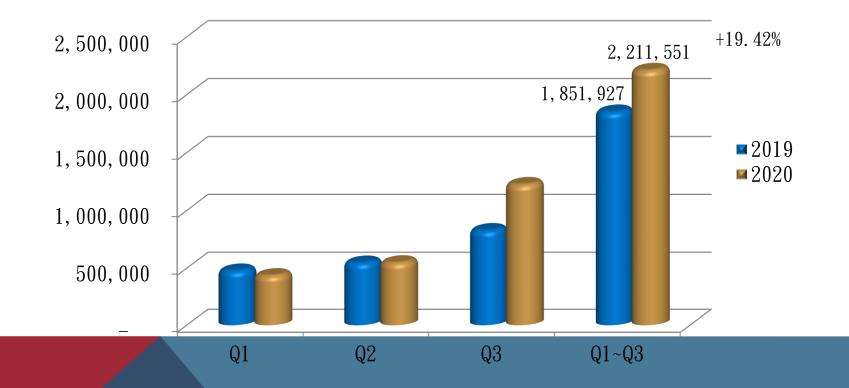


2020 INVESTOR CONFERENCE

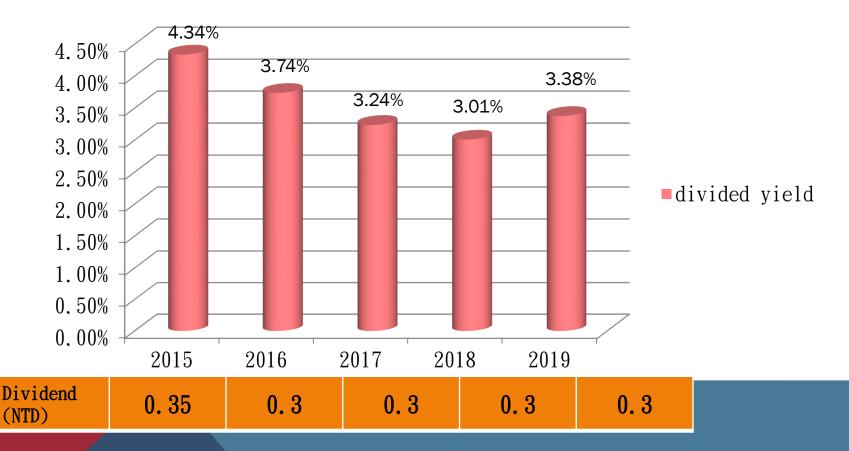
四



Sales



Cash Dividend & Dividend yield



Divided Yield=cash dividend per share / average closed stock price of the year

2020 INVESTOR CONFERENCE

四



四

Cash Flow

thousands

	Nine months, 2020	2019	2018
Cash and cash equivqlents at beginning of period	669, 334	1,007,355	883, 531
Net cash flows from (used in) operating activities	318, 796	(239, 555)	188, 435
Net cash flows from (used in) investing activities	(97, 808)	(19, 472)	7, 510
Net cash flows from (used in) financing activities	(77, 519)	(78, 856)	(72, 248)
Effect of exchange rate changes on cash and cash equivalents	(136)	(138)	127
Cash and cash equivqlents at end of period	812,667	669, 334	1,007,355



四

Financial Analysis

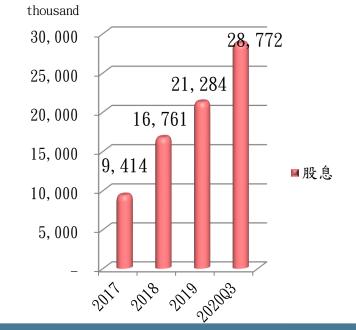
	2020/9/30	2019	2018
Debts Ratio	11.57%	11.27%	7.50%
Current Ratio	526.69%	546.81%	801.33%
Quick Ratio	373.96%	367.76%	592.34%
Average collection days	62	62	77
Average inventory days	111	99	103
Ratio or return on total assets	5.69%	1.54%	(0.24%)

四

SHIFTED INVESTMENT AND DIVIDEND INCOME

INVESTED AMOUNT





DIVIDEND INCOME

• Market and Bussiness Outiook

五

- Continue to participate in various public projects promoted by the government, including power and communications. In particular, UHV power transmission and transformation projects are expected to bring stable growth to our operations
- Development of a new generation of high-capacity overhead cable, including Ultra heat resistant ZACIR, heat-resistant ACCC, etc., will contribute to future revenue °
- Give full play to its existing advantages, continue to layout and expand new customers at domestic and abroad, including export to oversea power utility, engineering turnkey project and so on.
- Strengthen internal resource integration, effectively control operating costs and reduce operational risks, in order to respond to rapid changes in the domestic and international environment, and create profitable growth •



CONTACT INFORMATION TEL: (02)2395-6603 HTTP://WWW.HOLD-KEY.COM.TW